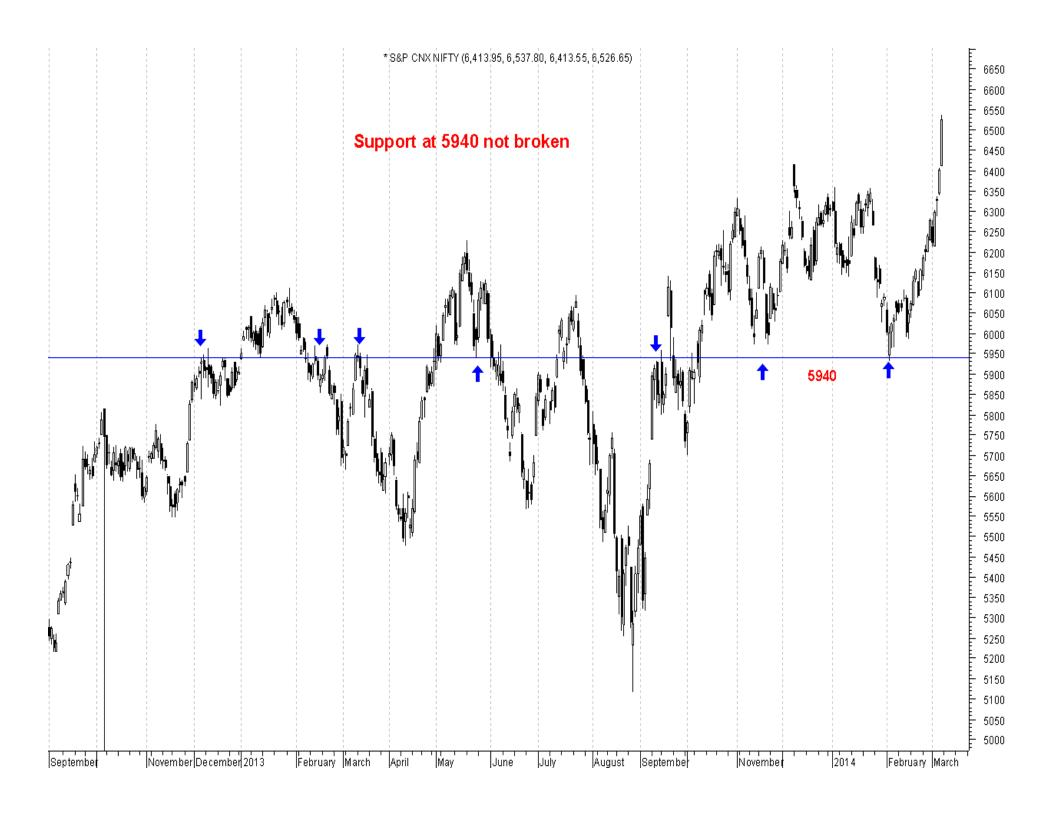


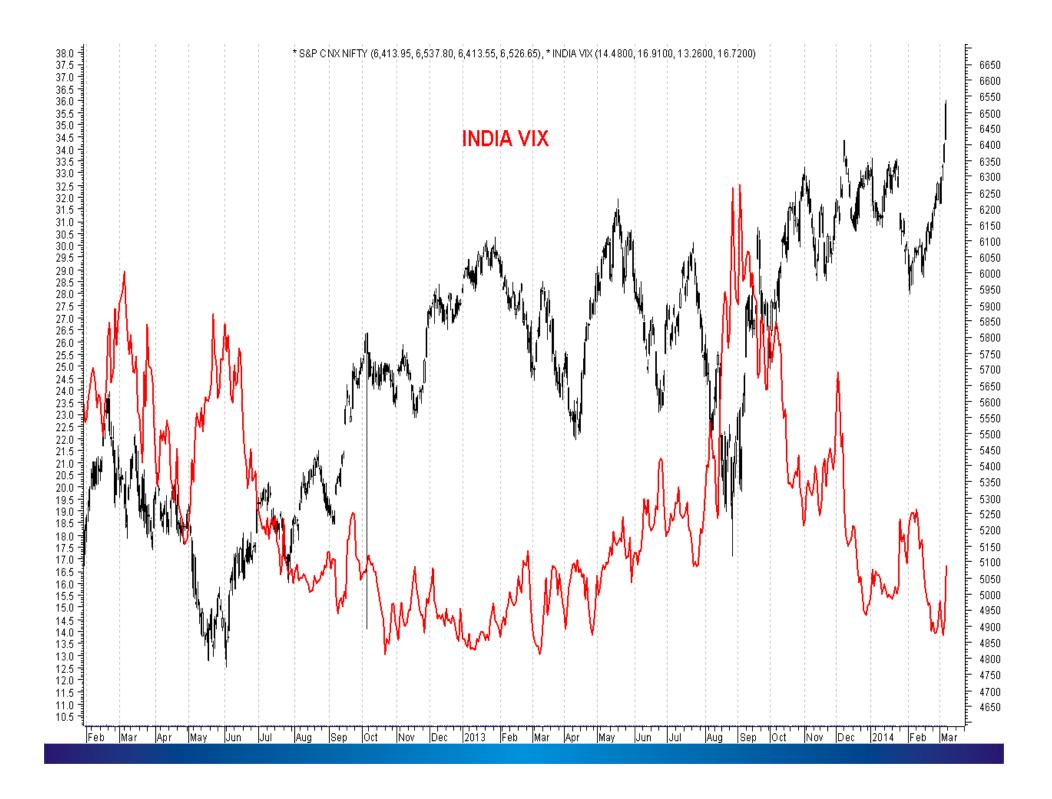
Current Market Scenario













Volatility Index - VIX

- Volatility index is a measure of market's expectation of volatility over the near term
- Chicago Board of Exchange (CBOE) was the first to introduce the volatility index for the US markets in 1993 for S&P 100
- India VIX is a volatility index computed by NSE based on price of NIFTY Options
- NSE started trading in India VIX from Feb 26
- High INDIAVIX value indicates market expects significant changes in the Nifty and Low INDIAVIX indicates lower volatility in market



India VIX Contract Specification

Symbol	INDIAVIX
Expiry Date	Every Tuesday of Week
Contract Cycle	Weekly – 3 Serial Contract
Contract Value	Minimum 10 Lakhs
Margin	Around 20%
Quotation Price	India VIX * 100
Lot Size	750



Markets on Pre Election Rally

- Indices at All Time High
- Broad based rally across sectors
- Sharp spikes seen in beaten down stocks
- FII remain buyers

INDEX WATCH

INDEX	Mar 7	Feb 7	% Change
Nifty	6526	6063	7.6
Sensex	21919	20380	7.5
CNX Midcap	8126	7603	6.8
BSE Small Cap	6612	6330	4.4



Vote on Account Highlights

- Fiscal deficit restricted to 4.6% of GDP below the targeted 4.8% for FY14
- Cut in plan expenditure to meet fiscal deficit target
- Excise duty on Auto sector reduced to boost demand




Govt. Expenditure for FY14

Segment	Budget Lakh Cr.	Revised Lakh Cr.	Difference Lakh Cr.
Plan	5.5	4.7	- 0.8
Non-Plan	11.0	11.1	0.1



Optimistic projections



Excise Duty on Autos Reduced

Segment	Old Rate %	New Rate %
Motor Cycles, Scooters, CV	12	8
Small Cars	12	8
Midsize Cars	24	20
Large Cars	27	24
SUV	30	24

Rate Cut effective till June 30, 2014

GDP Growth Remain Sluggish

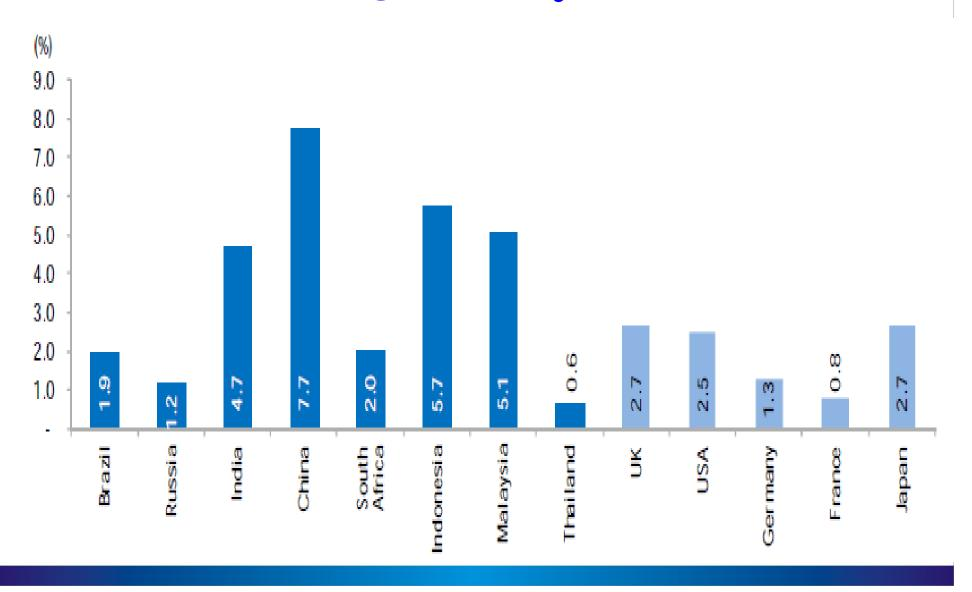
INDIA GDP ANNUAL GROWTH RATE



SOURCE: WWW.TRADINGECONOMICS.COM | MINISTRY OF STATISTICS AND PROGRAMME IMPLEMENTATION (MOSPI)

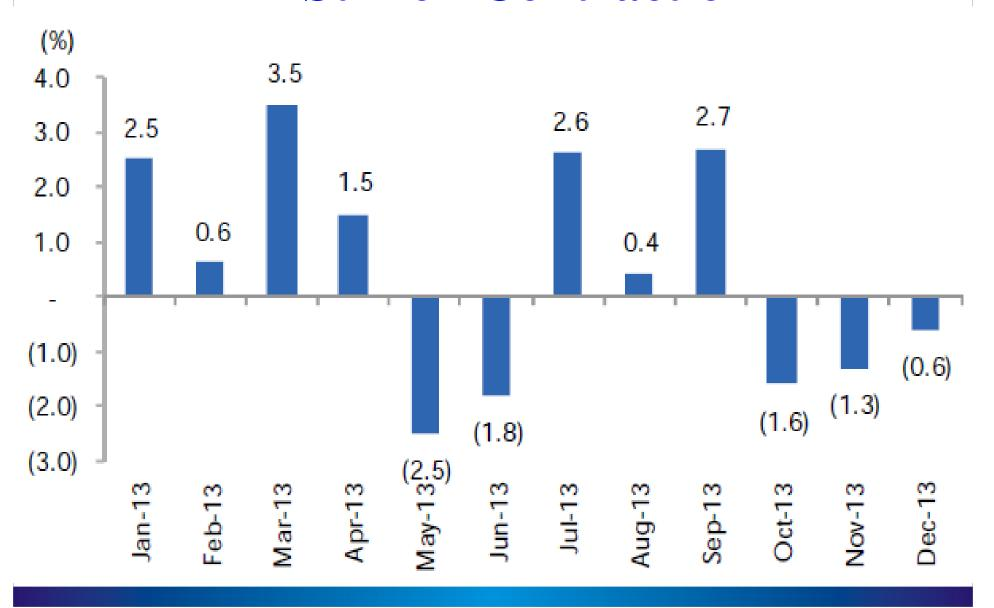


Global Latest Quarterly GDP Growth



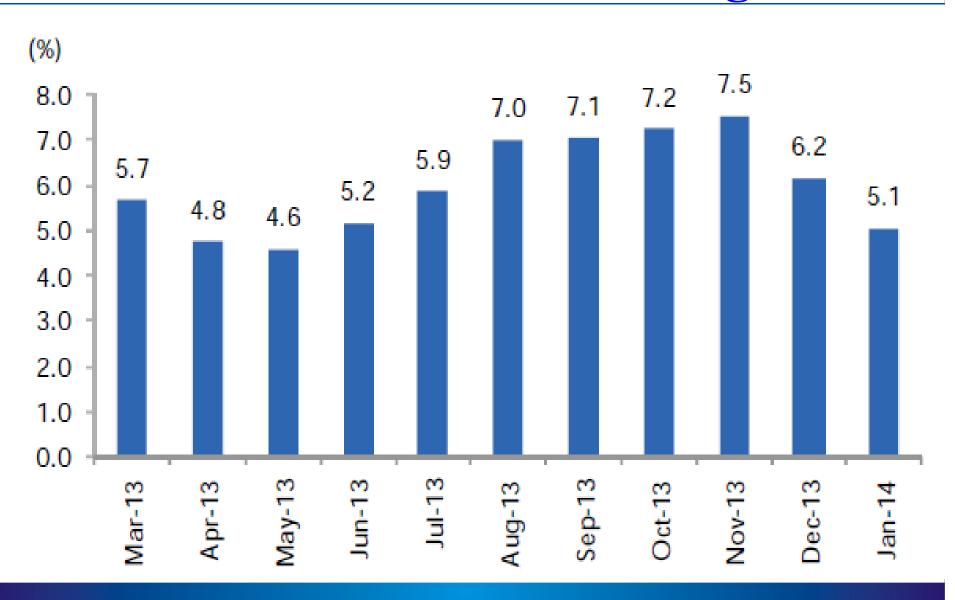


IIP Still on Contraction



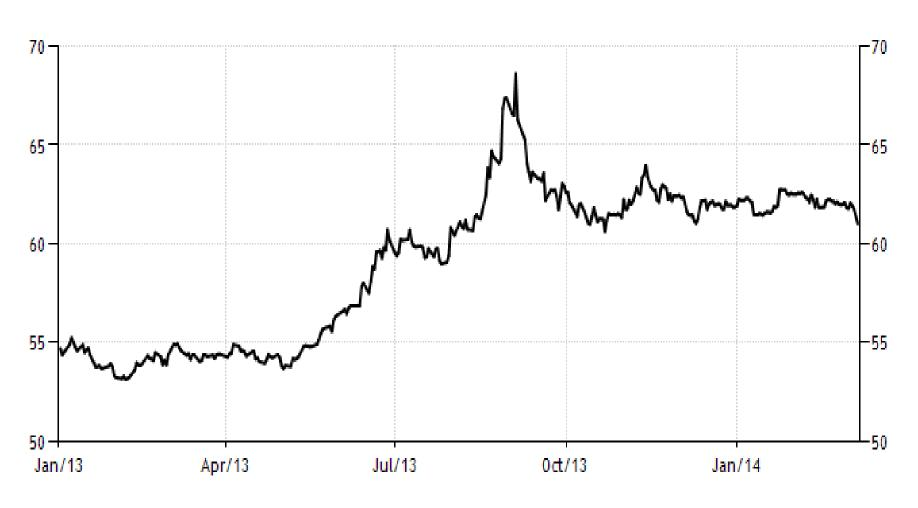


Inflation Started Cooling



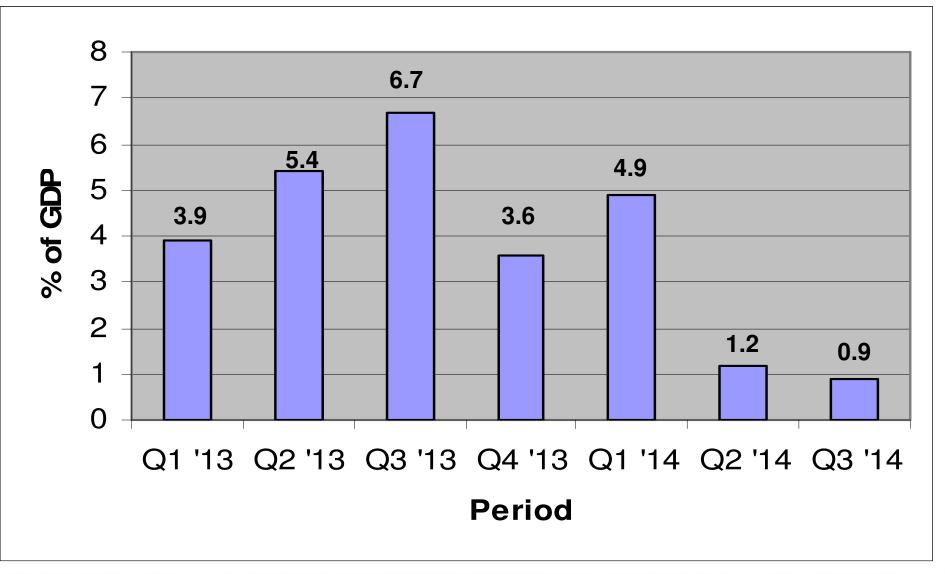


Rupee Remains Stable



SOURCE: WWW.TRADINGECONOMICS.COM | OTC INTERBANK







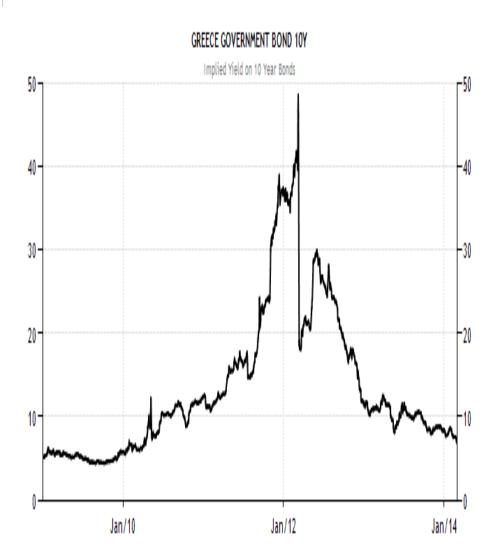
FII Activity

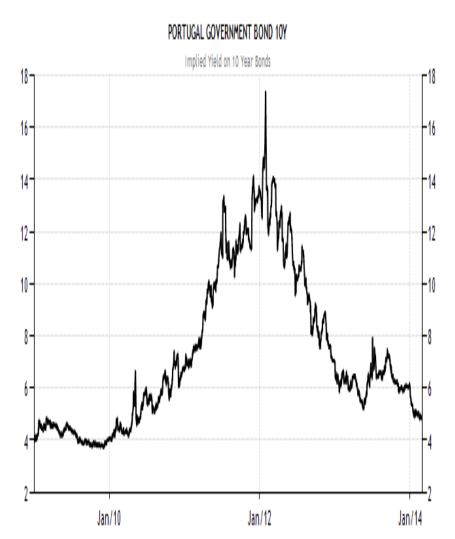
2014	Equity \$ Bn	Debt \$ Bn
Jan	0.1	2.0
Feb	0.2	1.8
Till March 7	0.9	1.6

• FII remain buyers consecutively for past 16 trading Sessions

Is Euro Crisis Over? GAPSTOCKS AND SECURITIES (INDIA) PVI. LTD.







SOURCE: WWW.TRADINGECONOMICS.COM | PUBLIC DEBT MANAGEMENT AGENCY (PDMA)



Lok Sabha Poll Schedule

- Election Commission announce poll schedule for 16th Lok Sabha elections
- Polling starts from April 7 to May 12 in 9 Phases
- Counting on May 16
- New House has to be constituted by May 31

CNN-IBN-Lokniti Opinion Poll

- Latest opinion poll predicts BJP led NDA will get 212-232 seats in coming Lok Sabha polls
- Congress led UPA likely to get 119-139 seats

Party	Seats
BJP	193-213
Congress	94-110
TMC	20-28
AIADMK	14-20
LEFT	15-23
SP, YSR Con	11-17
BJD,TDP	10-16
DMK	10-16
BSP	8-14
AAP	1-5



Events and Data to Watch

- FII Flows
- Global Tension
- Domestic Macro Data
- RBI Monetary Policy meet on April 1



Thank You